



How to Log Into Rosetta Stone Through Clever

🖥 🖅 Ġ Google	\times + \vee	– 0 ×	
\leftrightarrow \rightarrow \circlearrowright \Leftrightarrow	S clever.com/in/columbuscity		
About Store	Open any browser and in the address bar type in Clever.com/in/columbuscity Google	Images 🔛 🕥	
	Google Search I'm Feeling Lucky		
	See how high school students are adapting for the future with help from Google		





Clever Login Page

\times + \vee 🖅 🖸 Clever | Log in 唱

Clever

Clever © 2020 Privacy Policy • Terms of

Service

O 俞 A https://clever.com/oauth/authorize?channel=clever&client_id=4c63c1cf623dce82caac&confirmed=true&district_id=5421ac510ade5b9d3c000826&redirect_ur 🔟 🖕

Columbus City School District

Not your district?

Hints for logging in with Active Directory

Username hint:

Columbus City Students: When logging in from home, log in with your CCS Student ID number and the Columbus City Schools domain. (Example: 123456@columbus.k12.oh.us).

Columbus City Teachers, you will log in with vour full CCS email (NameNumbers@columbus.k12.oh.us).

Password hint:

For additional help, please contact the Clever help desk by submitting a ticket at https://support.clever.com/hc/en-us (7AM EST - 8PM EST).



Having trouble? Get help logging in!

Clever Clever Badge log in

Click on log in with **Active Directory**

District admin log in



D

B

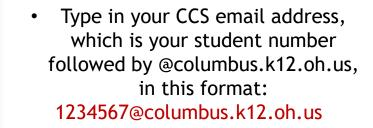


CCS Login Page

- 🔍 🔍 📲 Chromebook login Search 🗴 📑 eLearning / Digital Learnin X 🔇 Sign In X 🚯 clever-ccs-sign-in-instruc X 🔤 Mail Milot Thaci Outloc X 🖬 How to Login to Canvas X 🕇
- 🗧 🔶 🤄 🗅 👔 adfs.columbus.k12.oh.us/adfs/ls/?SAMLRequest=fVJdT8lwFP0rS99p1w0RmjGDECMJKgH0wRdTujtp3Frsbf3495ah0Rd5PTn3f... 🛧 🔟 📿 🚷 🕃 🖽 🔇 🎍 🇞







Type in your CCS password, which is your birthday, in this format: 01-01-2020

Home CCS Portal Help

calling 614-365-8425

CITY SCHOOLS

Sign in with your organizational account

Sign-in using your district provided Email Address.

Staff and Teachers: username@columbus.k12.oh.us Students: StudentID@columbus.k12.oh.us Experiencing login issues? Contact the helpdesk by

12345@columbus.k12.oh.us

.....

Sign in

macx-youtube....dmg

clever-ccs-sig....pdf

15 June, 2020....mp4

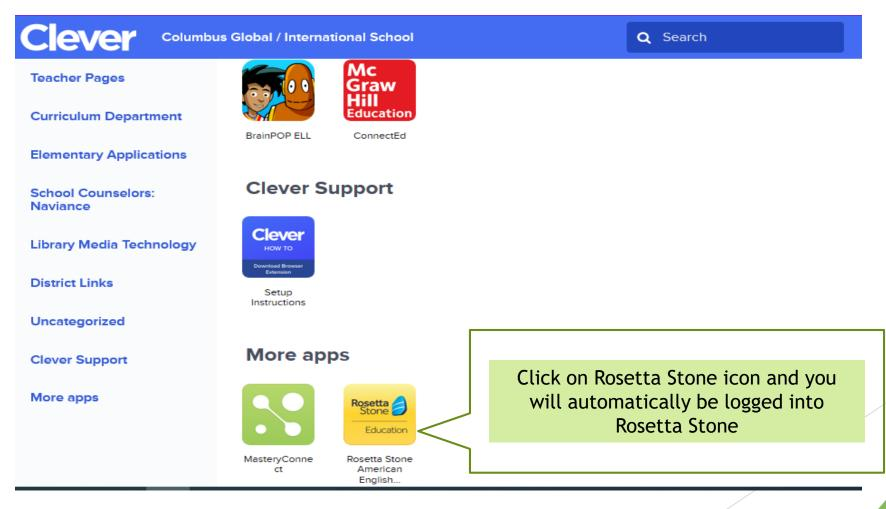
Show All 🛛 🗙

=J M





Rosetta Stone Login Page



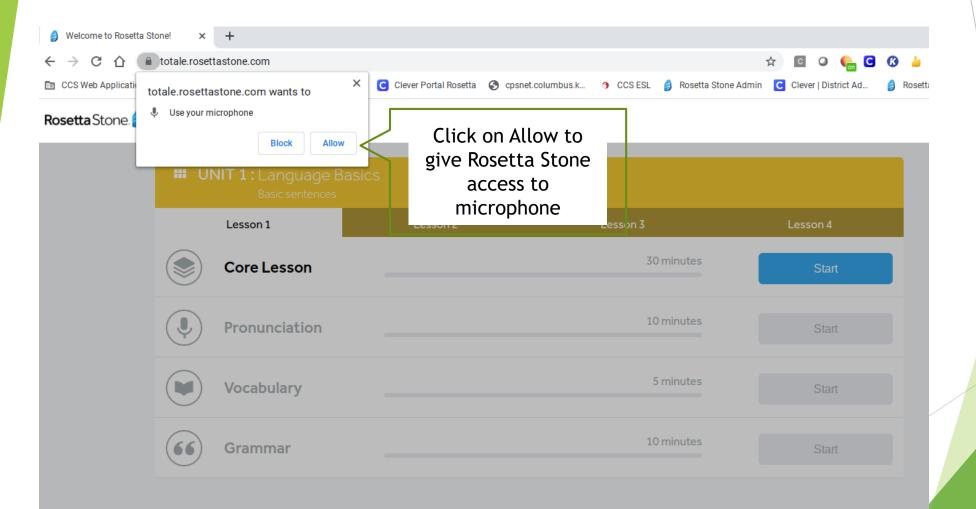


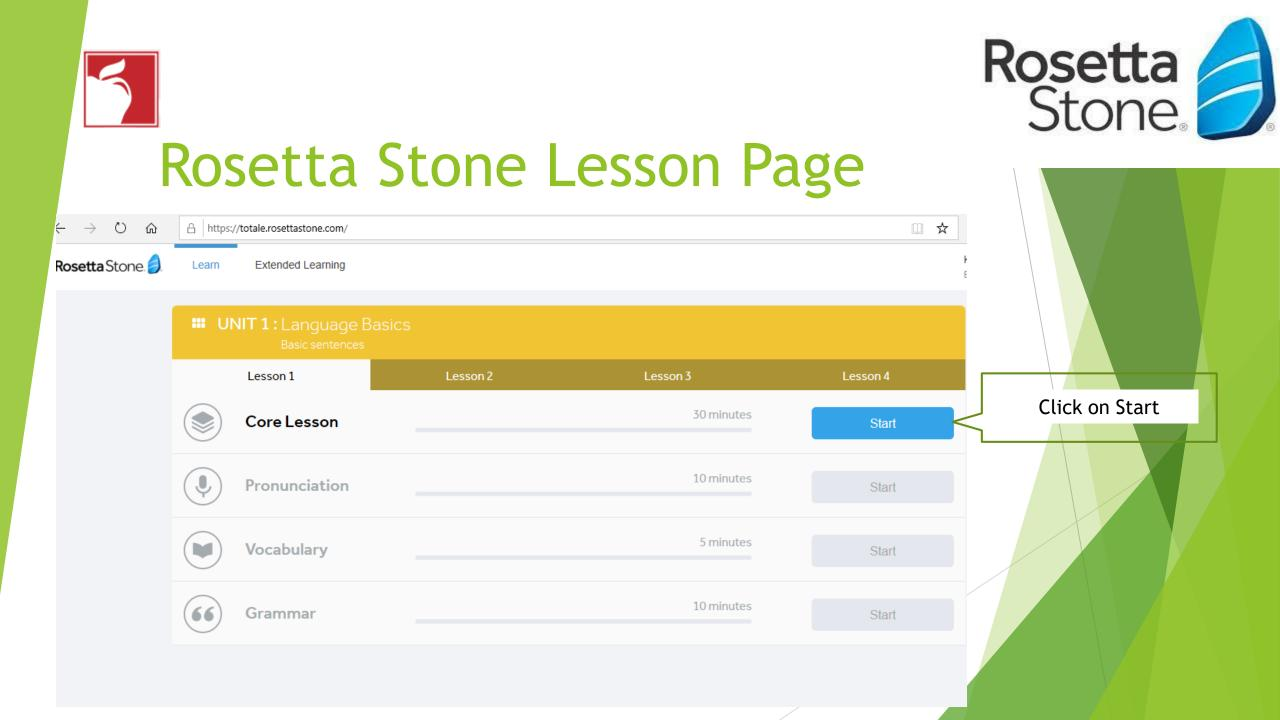
Rosetta Stone Front Page

\leftrightarrow \rightarrow \circlearrowright \Leftrightarrow	A https://columbus.rosettastoneclassroom.com/en-US			
ᄚ GAEILGE ^{- ແມກ} ^{고, 고} 한국(LSKI ^{DEUTSCH} <u>PORTUGUÊS</u>	FRANÇAIS 어 _{हिन्दी ENGLISH} 한국어 _부 컨트웨어 TIẾNG VIỆT ITALIANO	Rosetta Stone.		
		View in English 🗸		
Home	Rosetta Stone® Language Learning Suite			
My Reports		Click on Rosetta Stor	a Foundations	
Profile	Launch Rosetta Stone® Foundations	CIICK OIT ROSELLA SLOI	le i oundations	
Sign out	My Reports			
You're signed in as S- 5f59beda9ecf3409011cae	© 2020 <u>Rosetta Stone Ltd.</u> All rights reserved.			



Microphone Access Request









Age Selection

C Clever Home × 👌 Welcome to Rosetta Stone!	X G Use your camera & microphon X 🛐 English as a Second Language X Bb H	Readset Setup with Rosetta Sto X + 🗖 X
\leftrightarrow \rightarrow C \triangle $($ $)$ totale.rosettastone.com/course/SK-ENG-I	L1-NA-PE-NA-NA-Y-3/PATH_76390130	■ ☆ G 🗔 🛛 🕅 🗄
Apps C Clever Log in Suggested Sites (2) Suggested S	ites (3) 🕟 Suggested Sites (4) 🕟 Suggested Sites (5) 📃 Imported From IE 🍿 Informa	ation Techno 🇯 How to create a bo »
Rosetta Stone		
-		
	Voice Type:	
	Choose the voice type that best describes your voice.	
		Click on Child and
	Adult Male Adult Female Child	click on Continue
		ellek on continue
	This information is important for Rosetta Stone speech recognition.	
	Cancel	





Microphone Setup

	🗙 🕒 G Use your camera & microphon 🗙 🛛 🎦 English as a Second Language 🗙 🖪	Headset Setup with Rosetta Sto 🗙 🕇 🗕 —	đ	×
← → C ☆ 🏻 totale.rosettastone.com/course/SK-ENG	G-L1-NA-PE-NA-NA-Y-3/PATH_76390130	= 🚖 🖸 🗳	Μ	:
Apps C Clever Log in D Suggested Sites (2) D Suggested	d Sites (3) 🕨 Suggested Sites (4) 🕨 Suggested Sites (5) 📃 Imported From IE 🍿 Info	ormation Techno 🧉 How to create a bo		»
Rosetta Stone 🥚				
	Microphone check			
	Let's make sure your microphone is set up properly.			
	Ŷ			
	On the next step, you'll be prompted to say "1, 2, 3, 4, 5" into the following microphone: Microphone (2- USB Audio Device) (0d8c;00) Refresh C			
	Cancel Begin	Click on Begin to setup the microphone		





Microphone Setup

 ← → C ☆ ● totale.rosettastone.com/course/S Apps C Clever Log in Suggested Sites (2) Suggested Sites (2) 	cone × G Use your camera & microphon × Image: Second Language × Bb Headset Setup with Rosetta St: × + - Image: Second Language × ENG-L1-NA-PE-NA-NA-Y-3/PATH_76390130 Image: Second Language × Bb Headset Setup with Rosetta St: × + - Image: Second Language × ested Sites (3) Suggested Sites (4) Suggested Sites (5) Image: Imported From IE Image: Information Techno Image: How to create a bo ×
Rosetta Stone	Checking microphone Please say: Read these numbers in English out loud





Rosetta Microphone Setup

C Clever Home × 🤌 Welcome to Rosetta Ston	e! 🗙 Ġ Use your camera & microphon 🗴 🎽 English as a Second Language 🗴 🛚 Bb Headset Setup with Rosetta St. 🗴 🕂	-	đ	×
\leftrightarrow \rightarrow C \triangle ($$ totale.rosettastone.com/course/SK-EM	IG-L1-NA-PE-NA-NA-Y-3/PATH_76390130	G	M	:
Apps C Clever Log in b Suggested Sites (2) b Suggest	ed Sites (3) ▶ Suggested Sites (4) ▶ Suggested Sites (5) 🧧 Imported From IE 🍿 Information Techno 🗯 How to create a bo			»
Rosetta Stone 🧐				
	Microphone check successful			
	You're all set!			
	Continue Click on Continue			
	to start the lesson			